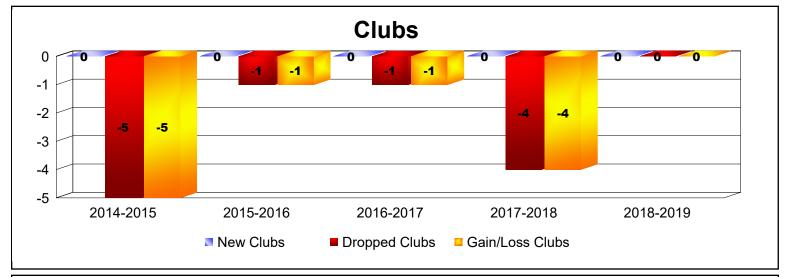
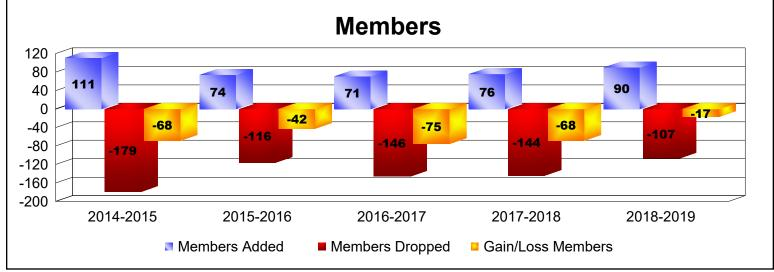
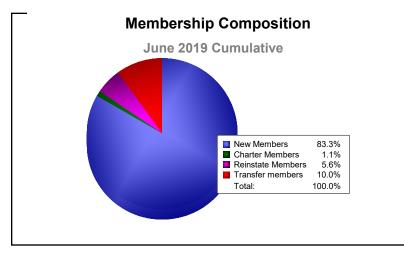
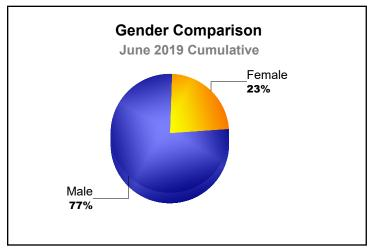
District 5M 13 As of June 2019 Cumulative

Year	New Clubs	Dropped Clubs	Gain/ Loss Clubs	New Members	Charter Members	Reinstate Members	Transfer Members	Total Member Added	Total Members Dropped	Gain/ Loss Members
2014-2015	0	-5	-5	77	4	3	27	111	-179	-68
2015-2016	0	-1	-1	59	3	4	8	74	-116	-42
2016-2017	0	-1	-1	64	0	1	6	71	-146	-75
2017-2018	0	-4	-4	63	0	3	10	76	-144	-68
2018-2019	0	0	0	75	1	5	9	90	-107	-17
Average	0	-2	-2	68	2	3	12	84	-138	-54









MBR0065 Page 1 of 1 10/23/2019 1:29:16PM